

## **FULL HEIGHT TURNSTILE**



# **Model BW-402FS**

### **Full Height Turnstile (square canopy)**

BW-DS402FS full height turnstile added canopy to protect the body from inclement weather and to prevent persons who want to climb over for unauthorized entry. 304/316 stainless steel framework to resist harsher circumstances. In case of emergency, turnstile gate will open automatically to allow free passage when power off.

It is suitable for areas with high security. (e.g.: Embassy, stadium, bank, jail, oil field, construction site, station).

#### **Features**

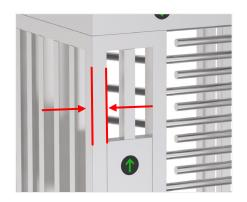
- Two way or one way working.
- 304 brushed stainless steel, durable and antirust.
- The movement with absorber structure, making the product operate very quietly.
- Solid rain protection roof to resist bad weather and intrusions
- Support integrated with any type of access control systems.
- Anti-tailing function: only one person passes at one time.
- Structure of trunking to contain cable tidy inside the case
- Green and red LED indicator display passing status.
- IP65 waterproof level, indoor/outdoor use.
- Fire safety requirements, arms open automatically.
- Entry direction can be controlled manually through lock.
- Easy to install and maintain.
- 3 years warranty support.

#### **Customized Service**

- Material optional.
- 90° or 120° rotors optional.
- Appearance color can be customized based on installation environment.
- Dimensions can be customized to meet your request.
- Logo can be customized.
- Picture: high resolution and scene picture can be customized



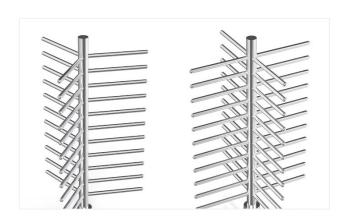
Manually Control Entry



80\*80mm Tube, Stable Structure




**Canopy Protect** 



90°/120° Rotor Optional (three or four



Anti-trailing Function: one person can pass at one time







QR/Bar Code Solution



**Biometric Solution** 

















Remote Control

**Touchless Button** 

Card

Fingerprint

Face

Palm Vein



#### **Dimensions**





**Specifications** 

2080mm

400kg/pcs

10 million

24V DC

-15 °C - 60 °C

0 ~ 95% (No freeze)

30 people per minute

Two LED indicators on top:

green  $\rightarrow$  entry, red  $\times$  no entry

Dry contact, Relay signal, RS485

Arms will open automatically

Indoor / Outdoor

40W

625mm/lane

BW-DS402FS

Full Height Turnstile

304 Stainless Steel

2200 \* 1460 \* 2300mm

120° rotors with 3 sections

or 90° rotors with 4 sections

Single directional / Bi-directional

AC220V/110V, 50/60Hz

Model No.

Dimension

Inner Height

**Arm Support** 

Net Weight

**MCBF** 

Passage Width

**Power Supply** 

**Operation Voltage** 

**Power Consumption** 

Operation Humidity Working Environment

Flow Rate

**LED Indicator** 

Emergency

Flexibility

Communication

**Operation Temperature** 

**Passing Direction** 

Framework Material

Type

